





Case study 2 toolkit

For educators



The case of Nina Batrakoulis

Smoking Cessation





















This project has received funding from the Erasmus+ Programme of the European Union under the grant agreement no. 2019-1-PT01-KA203-061389.

The European Commission's support for the production of this publication does not constitute an endorsement of the contents, which reflect the views only of the authors, and the Commission cannot be held responsible for any use which may be made of the information contained therein.

This work is licensed under CC BY-NC-SA (https://creativecommons.org/licenses/by-nc-sa/4.0/). This license allows users to distribute, remix, adapt, and build upon the material in any medium or format for noncommercial purposes only, and only so long as attribution is given to the creator. If you remix, adapt, or build upon the material, you must license the modified material under identical terms.





Table of contents

INTRODUCTION	1
PRESENTING THE TOOLKIT	2
PERSON'S PROFILE	2
LEARNING OUTCOMES AND RELATED RESOURCES	4
GUIDANCE FOR EDUCATORS	11
Using the case study in the selected target behaviours	11
Expanding the use of this case study	14
REFERENCE LIST	14
BIBLIOGRAPHY	





Introduction

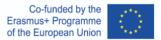
This case study is part of the Train4Health educational products, which aim to improve health care and other students' competencies for behaviour change to effectively support self-care in chronic diseases. The present document intends to aid educators in this mission.

Case studies are an instructional method that engages students in the discussion of specific situations, typically real-world examples, providing context and allowing students to learn in a controlled environment. Case studies are a learner-centred method; they promote reflection about real-world practice and decision making whilst fostering the interaction between students. This approach focuses on the building of knowledge, and group work is a privileged form to examine the case. The educator's role is facilitating decision making and group work; students collaboratively address questions that have no single right answer (Thistlethwaite et al., 2012). Despite different approaches that may be followed by educators, we suggest using case studies for small group work, as students have reported preference for these groups, as opposed to larger groups or working on their own (Dupuis & Persky, 2008).

The development of Train4Health case studies is underpinned by the following principles:

- Anonymity: despite being realistic, each profile is not descriptive of any existing person and should not be attributed to anyone.
- *Diversity*: overall, the persons' profiles offer diversity, in terms of gender, age, ethnicity, sexual orientation and both social and functional status.
- *Authenticity*: each profile relates to real life and was assessed by persons living with chronic disease to ensure a faithful account of their perspectives.
- Unjudgmental: each case study is worded on a factual basis, without opinions or depreciative remarks on the person.
- Multidisciplinary: each case study draws on the expertise of different professions, such as nursing, pharmacy and sport sciences.
- *Evidence-based*: resources provided are grounded on the best possible evidence.
- Health-related: each case study was developed focusing on overall health-related behaviour interventions and not interventions that are specifically acknowledged as medical acts.
- Continuous improvement: there is an ongoing effort to improve each case study throughout the project lifecycle, based on internal peer-review and tests with stakeholders.





Presenting the toolkit

This case study toolkit is composed of three components that work together, intending to provide the best teaching/learning experience:

- Person's profile.
- Learning outcomes and related resources.
- Guidance for educators.

Person's profile

The person's profile presents the story of a person with chronic disease, unravelling health behaviour change problems prone to exploration. The story is organised into different sections, depicted in the next page; these sections provide context and information to aid decision making in the case study and similar situations.

Each person's profile was primarily designed to support change in selected target behaviours; case study 2 addresses **smoking cessation**.

Person	Nina Batrakoulis
Chronic disease	Asthma
Target behaviour	Smoking cessation



TA- Train4Healt



 Name: Nina Batrakoulis
 Country: Slovenia

 Age: 34 years old
 Gender: Female

 Life course: Working adult
 Job: Military

 Need: Chronic condition and additive tobacco consumption
 Connectivity: broadband, mobile device

ICT skills Internet usage - good Mobile device skills - average Affinity to new tech - average Digital health literacy - average

Nina is a 34-year-old who works for the military and lives with her husband and two daughters. The oldest, Tara, is 9 and the youngest, Zarja, is 5 years old. They live in an urban area in Maribor, Slovenia. Nina was diagnosed with asthma when she was 12 years old. She quickly learned to manage her disease. Despite knowing the consequences of tobacco consumption, she has been a regular smoker for 15 years. She started smoking with friends as a social behaviour. Nina recognises tobacco smoke is a trigger for asthma, although she enjoys smoking as it helps her to unwind. Currently, she is not able to meet the demands of her job due to recent worsening of her respiratory symptoms.

Nina used to be active but has progressively reduced her physical activity. She smokes an average of 15 cigarettes a day, having peak consumption after dinner. She indicates that after dinner cigarettes would be the most difficulty to quit, however, the first cigarette after waking up is the one that satisfies her most. In quiet moments she feels the need to smoke and has difficulty managing anxiety. There is a lot of support from her husband, and her daughters, with whom she has a good relationship. Her husband really wants to help her in quitting smoking and leading a healthy life.

What's important to Nina

- The well-being and health of her family.
- Being a role model for her young daughters.
- Being active and enjoying her free time.
- Continuing to do obstacles races, her favorite hobby, that make her feel in control of her body.
- She is passionate about reading books and likes being in nature. She used to have a little vegetable garden where she grew some greens that the family loved.

Daily living

- Nina has non-routine work, which makes it difficult for her to follow a healthy lifestyle properly.
- · She is stressed when she has to work from home.
- She feels exercise helps her manage stress and anxiety.She loves her job but struggles to cope with mentally
- stressful issues.

Events, issues & personal concerns

- Nina's recent worsening of her asthma includes exacerbations triggered by pollen and tobacco smoke.
- Nina has lost count of the attempts to quit smoking and has never done so with medical help or medication.
- Her maximum time without smoking has been 2 months. Still, she intends to quit smoking and feels she can do it.
- At times she is unable to comply with the demands of her job due to worsening of her respiratory symptoms related to tobacco consumption.
- She is worried about the consequences of her chronic condition (asthma) and of her tobacco use (headache, fatigue, shortness of breath), despite the pleasure of smoking.

PSI

Own resources & assets/support

- Military services provide easy access to comprehensive medical services.
- Nina lives with her two daughters and husband, who works in the financial department of a car industry brand.
- · GP costs are covered by the Military Health System.
- Her employer offers access to fitness facilities and training courses within the army headquarters.

Health concerns

- Asthma and decreased levels of physical activity.
- Increasing weight due to the decrease in physical activity.
 Smoking related consequences. Tried to stop several times but neither successfully nor with professional help.

Health tests

Nina has an annual health check-up, covered by the Military Health System:

- Physical examination
- Spirometry (for lung function)
- Laboratory blood tests
- Thorax X-Ray
- Smoking status
- Asthma Control Questionnaire (ACQ).

Treatment: medications, therapies, etc.

- Inhaled therapy for asthma management.
- Occasionally takes ½ tablet of alprazolam before sleep when she has insomnia.

Care professional concerns

She has full access to basic healthcare through the military. Nina cannot afford additional healthy lifestyle services, such as a dietitian, an exercise physiologist or a lifestyle coach.

Unmet needs | Nina is aware and willing to change her additive smoking behaviour, but doesn't seem capable of doing this on her own and won't ask for help. She would like to be able to lead a healthy lifestyle, to enjoy a long and healthy life with her beloved family. She would like to keep up with work challenges and set a good example for her daughters. She would like quitting smoking to be effortless. She needs support to help her reach her goals. Nina is too proud to ask for help (asking for help may be considered as a weakness in the military setting) and is not aware that she needs help to reach her goals.

BLUEPRINT

This persona was developed by Nuno Pimenta, Isa Félix, Diogo Monteiro, Beatriz Soler and Mara Guerreiro as part of the Train4Health Project, based on the Blueprint personas, and was revised by Dalia Bajis (International Pharmaceutical Federation)

Train4Health has received funding from the European Union's Erasmus+ Programme under grant agreement no. 2019-1-PT01-KA203-061389. The European Commission's support for the production of this publication does not constitute an endorsement of the contents, which reflect the views only of the authors, and the Commission cannot be held responsible for any use which may be made of the information contained therein.

DE SANTAREN ESCOLA SUMERIOR DE DESPORTO











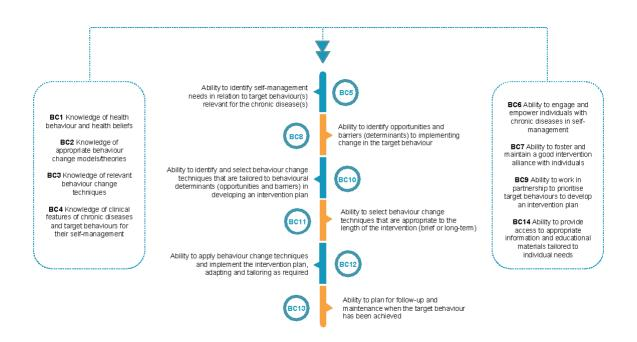




Learning outcomes and related resources

In addition to the person's profile, case study 2 includes a set of resources to aid educators in the teaching/learning process.

Learning outcomes aligned with the Train4Health competency framework on behaviour change support in chronic diseases have been derived. The numbering of each learning outcome is linked to competency statements BC5 to BC14 (Guerreiro et al., 2021), depicted in the figure below. The central vertical line in this figure complies with how health and other professions are trained to deliver interventions (assessment \Box plan \Box intervention \Box follow-up).



As detailed in the next pages, each learning outcome is, in turn, linked with content topics, open-ended questions and suggested accompanying reading. Educators may choose questions that move students logically from assessment (learning outcomes related to BC5 and BC8), planning (learning outcomes related to BC10 and BC11) and intervention (learning outcomes related to BC12) to follow-up (learning outcomes related to BC13).





Competency statement	Associated learning outcome	Bloom's taxonomy Level	Proposed content	Suggested reflection question	Suggested accompanying readings
Ability to:					
BC5. Identify self- management needs in relation to target behaviour(s) relevant for the chronic disease(s)	BC5.1 Assess the person's behaviour in self- management using appropriate measures	Cognitive 5: synthesis	 Common measures to assess target behaviours in the self-management of chronic diseases and interpretation of results (e.g., medication adherence questionnaires, physical activity questionnaires, dietary questionnaires, wearables data). Key strategies in clinical interview. Assessing the person's target behaviour using common measures: examples. 	 How would you assess tobacco consumption and smoking habits? 	E-book section X /Y
	BC5.2 Compare actual versus desirable health behaviours to identify self- management needs, based on assessment data	Cognitive 3: application	 Actual behaviour, based on assessment data, versus desirable behaviour: examples. 	 Which behavior(s) are potential target(s) for the BC intervention? What do you think would be the desirable goals for the selected behaviour(s)? 	
BC6. Engage and empower individuals with chronic diseases in self-management	BC6.1 Generate with the person opportunities for behavioural change	Cognitive 5: synthesis	 Strategies in person-centered communication Structure of a behaviour change intervention (e.g., in repeated sessions, offer at the start of each session a review of prior work and at the end a summary covering the main points of the interventions). Communication strategies for starting and closing each behaviour change session 	 What communication strategies would you choose for opening and closing a BC intervention with Nina? Considering Nina's profile, what strategies for time management would you suggest? If Nina will engage in a long behavior change intervention, list key points for structuring each session, from a communication standpoint. 	





		Time management in behaviour change interventions (e.g., consider factors such as time available, the person's characteristics).	Identify two person-centered communication strategies to implement in Nina's behaviour change intervention.
BC6.2 Assess the extent to which the person wishes and is able to become co- manager of his/her chronic disease	Cognitive 6: evaluation	 Shared decision making in health care. Applying strategies to create an environment conducive of open and effective communication (e.g., cordial attitude developing rapport and trust, adapting personal style). Applying active listening strategies. 	 Which details of Nina's profile may indicate she wishes and/or is able to become actively involved in self-managing her asthma? Explain the role of active listening in assessing the extent to which a person is able/willing to actively participate in the self- management of chronic diseases. Please detail an example of strategies for creating an open and positive environment for communication.
BC6.3 Demonstrate how to promote self-confidence, self-esteem and coping skills to manage the physical, emotional and social impacts of chronic disease in everyday life	Cognitive 3: application	 Concepts of self-confidence, self-esteem, and coping skills. Relevance of self-confidence, self-esteem, and coping skills for behaviour change. Applying strategies to promote self- confidence, self-esteem, and coping skills in behaviour change interventions. 	
BC6.4 Assist the person to become co-manager of his/her chronic disease in partnership with health professionals	Affective 2: responding	 Shared decision making in behaviour change interventions. Applying shared decision making in behaviour change interventions. 	 How would you implement shared decision- making strategies for Nina behaviour change? Present which strategies would you implement to assist the persons' readiness for behaviour change.





BC7. Foster and maintain a good intervention alliance with individuals	BC7.1 Apply strategies to support the co-operative working relationship between the person and a health care provider	Affective 2: responding	 Applying strategies to promote a good relationship between the professional and the person (e.g., adapting the structure of the session to the person's needs, avoiding negative interpersonal behaviours, such as impatience, overcoming relational obstacles, such as talking too much or too little, using person's summaries to ascertain understanding instead of "teach and tell", orientation towards solutions in face of challenges). Applying strategies to agree on an agenda with the person, regarding what to do and how it will be done (e.g., BCTs) Common traps in behaviour change interventions (judging, teaching, controlling, patronising). 	 List two positive communication and support strategies to help building a good and co- operative working relationship with Nina. Identify one relational obstacle in general and suggest strategies to overcome it. Identify two common traps you want to avoid in BC interventions. What strategy would you implement to overcome "teaching", a common behaviour change intervention trap?
	BC7.2 Demonstrate active listening of the person's concerns and difficulties in the self-management of chronic disease	Affective 5: characterization	• Active listening in practice (e.g., taking into account statements made by the person, considering the person's emotional reactions).	List active listening strategies for BC practice.
BC8. Identify opportunities and barriers (determinants) to	BC8.1 Demonstrate the importance of collecting holistic information about the person to tailor the behaviour intervention	Affective 4: organisation	 Tailoring behaviour change intervention to each person: examples. 	Demonstrate how collecting holistic information about Nina can inform/support decision making regarding tailoring BC intervention.
implementing change in the target behaviour	BC8.2 Relate the person's daily living, support, concerns and treatment through structured	Affective 3: valuing	 Measures to assess determinants in the self-management of chronic diseases and interpretation of results (e.g., Bartel index for activities of daily 	 List Nina's daily living details, support and concerns relevant for BC.





	questionnaires, interview and other approaches		living, Beliefs about medicines questionnaire). • Key strategies in clinical interview. • Assessing the person's daily living, support, concerns and treatment: application.
	BC8.3 Discuss opportunities and barriers that influence target behaviours in a person-centred fashion	Cognitive 5: synthesis	 Strategies to elicit a frank discussion with the person (e.g., avoiding negative interpersonal behaviours, such as impatience, overcoming relational obstacles, such as talking too much or too little, using person's summaries to ascertain understanding instead of "teach and tell"). Adopting a person-centred language and avoiding stigma. Avoiding common traps in behaviour change interventions (judging, teaching, controlling, patronising).
BC9. Work in partnership to prioritise target behaviours to develop an intervention plan	BC9.1 Recognise the person's views and experiential knowledge and skills, developed through their illness experience, to aid periodization of target behaviours	Affective 5: characterization	 Prioritising target behaviours based on the person's views and experiential knowledge and skills: examples. Explain how the person's views and experiential knowledge can be important for an intervention periodization. Demonstrate how the behaviour change intervention can benefit by prioritizing target behaviours based on the person's views and experiential knowledge.
BC10. Identify and select behaviour change techniques that are tailored to behavioural	BC10.1 Discuss BCTs addressing behaviour determinants (opportunities and barriers) with the person	Cognitive 5: synthesis	BCTs addressing behavioural determinants (opportunities and barriers) for the person: examples. Select one BCT addressing behavioural determinants (opportunities and barriers), in Nina's case.





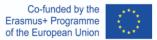
determinants (opportunities and barriers) in developing an intervention plan	BC10.2 Among BCTs addressing behavioural determinants, decide on which can included in the intervention plan, according to the person's views and resources	Cognitive 6: evaluation	 Components of the intervention plan; selecting BCTs for the intervention plan according to the person's views and resources: examples. 	 Justify why the previously selected BCT best suit Nina's views and resources.
BC11. Select behaviour change techniques that are appropriate to the length of the intervention (brief or long-term)	BC11.1 Demonstrate critical understanding of BCTs appropriate for brief or long- term behaviour interventions	Cognitive 3: application	 Distinction between brief and long- term behavioural interventions. Examples of the application of different Behaviour Change Techniques according to the length of the behavioural intervention. 	 Explain whether the previously selected BCT is appropriate for a brief behaviour change intervention.
	BC12.1 Apply behaviour change techniques according to the intervention plan	Cognitive 3: application	 Applying core BCTs as part of an intervention plan: examples. 	Describe the practical application of the selected BCT, in either a brief or long-term BC intervention.
BC12. Apply behaviour change techniques and implement the intervention plan, adapting and tailoring as require	BC12.2 Assess the person's target behaviour regularly using appropriate data collection approaches	Cognitive 3: application	 Regular assessment of the person's target behaviour: examples (e.g., medication adherence questionnaires, physical activity questionnaires, dietary questionnaires, wearables data, interview). 	Describe how would you assess Nina's target behaviour over time.
	BC12.3 Demonstrate how to monitor the implementation of BCTs as part of the intervention plan	Cognitive 3: application	 Reviewing target behaviours and BCTs implementation as part of the intervention plan: examples. 	Describe how would you assess the effectiveness of the selected BCT, as part of the BC intervention.
	BC12.4 Demonstrate how to redefine the intervention plan as appropriate	Cognitive 3: application	 Changing the plan building on the experience gained when the intervention is not working. 	Describe how would you adjust the BC intervention to address each long-term intervention event described in the case study.





BC13. Plan for follow- up and maintenance when the target behaviour has been achieved	BC13.1 Plan the end of the intervention and the use of BCTs and resources beyond its end to promote maintenance of the target behaviour	Cognitive 5: synthesis	 Strategies for signalling termination at a near point in time and for dealing with concerns. Evidence on BCTs for maintenance of behaviours. Examples of potentially usual resources (e.g., gym membership). Select two BCTs to take effect on Nina's behaviour maintenance plan, beyond the timeframe of the BC intervention. Explain why and how the selected BCTs are suitable and sustainable for Nina's maintenance plan.
BC14. Provide access to appropriate information and educational materials tailored to individual needs	BC14.1 Select information and adequate educational materials according to individual factors (e.g. knowledge gaps, health literacy level and preferences)	Cognitive 3: application	 Examples of available educational resources (e.g., websites). Tailoring educational resources to individual factors: examples. Select available information and adequate educational resources (e.g., websites) that better match Nina's profile and target behaviour.





Guidance for educators

Using the case study in the selected target behaviours

This case study was conceived primarily to achieve learning outcomes in behaviour change related to smoking cessation. We suggest key steps to be followed before, during and after class, using **group work**.

Before class: preparing

1. Select the learning outcomes and questions: based on learning priorities and time available, prioritise learning outcomes and select related questions. Bear in mind that the same case study can be used in consecutive sessions, covering different questions, moving from "problem identification" to "solution". The same case study can also be matched to different study levels.

Tips	 It takes time for students to settle down and focus on proposed tasks, to move at a reasonable pace and avoid frustration, plan for less rather than more questions. Our experience suggests that 3 to 4 questions can be explored in a 100-minute session for students working in groups of 4 to 5 persons. The first question should get students engaged in thoughtful talk: prefer a question that all students should be able to answer readily.

- 2. Provide some context to the intervention setting that fits the specificity of your discipline and country, if necessary: in order to guide the students and clarify the activities, it may be useful to give additional context to the envisaged intervention, particularly regarding the intervention setting and how the professional meets the person. For example:
 - a. Maria José may go to the pharmacy to meet her community pharmacist.
 - b. Maria José may have an exercise physiologist coming to her office, as ordered by her company, to promote the work force physical activity and health as part of a corporate work-site health promotion program.
- 3. **Draft an answer for each question**: based on the suggested accompanying reading (and potentially other resources), draft an answer for each question, which may encompass possible nuances.



- Ascertain what do students already know that applies to the case: if needed, pair in-class work with a pre-class reading assignment that introduces or recaps concepts (e.g., "Suggested accompanying reading").
- 5. Decide how the case discussion will be conducted: choose how groups will share the outputs of their group (e.g., pitch presentations of each group's work or, for each question, one group shares the answer and others comment). Moreover, decide whether you will ask a person in each group to present the group's answer and reasoning or whether groups will be allowed to choose a facilitator or record keeper, who will report on behalf of the group.



 To keep the class on track and moving at a reasonable pace it may be helpful to have groups reporting on questions consecutively at agreed time intervals, as opposed to sharing group outputs in bulk towards the end.

- 6. **Decide if participation is graded**: assessing students can motivate them to complete pre-class reading as well as stimulating in-class attentiveness. Grading can be based on the quantity and especially quality of the case discussion (e.g. check, check-plus, check-minus or zero), and involving as many students as possible.
- 7. Plan a way to organise groups' outputs that shows accomplishment and summarises points: this could take the form of a blackboard plan (e.g., organising information according to learning outcomes and questions) or powerpoint slides with information that can be completed based on groups' outputs.
- 8. **Decide whether follow-up assignment is due:** for example, writing-up a summary of learnings in relation to proposed learning outcomes or presenting answers revised considering class discussion can be useful to strengthen in-class work.

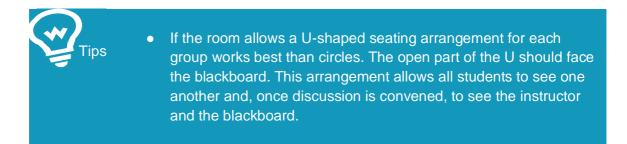


• To make workload more manageable to educators and students follow-up assignments may be asked for half or a third of the inclass work during a term.

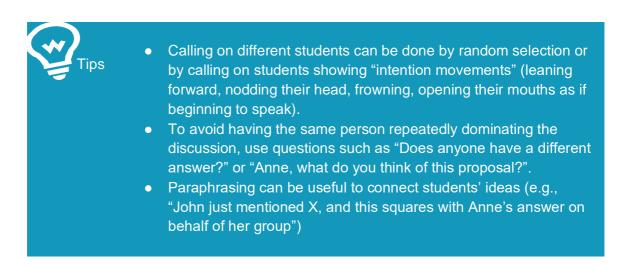


In-class: leading the case discussion

- 1. Introduce the case: provide the "Person's profile" to students and allow them time to get familiar with its content; an alternative is asking students to read the case ahead of class. Ensure that students have a clear understanding about the information conveyed in the person's profile (e.g., ask students to summarize key points)
- 2. Provide directions regarding what students are supposed to do and accomplish: divide students into groups or convene pre-formed groups, explain the ground rules and signpost time for discussion.
- **3. Facilitate group work and monitor time**: circulate among groups, if needed clarify doubts.



4. Facilitate the case discussion: listen and respond to students who are sharing the groups' outputs or who jump into the discussion and connect their ideas; extract key points as previously planned (e.g. blackboard, powerpoint).





After class activities

- 1. Managing follow-up assignments, if required.
- 2. **Reviewing the teaching experience for improvement purposes**: this exercise can be done individually or together with other instructors of the same module, and will predictably lead to.

Other approaches to case-based learning include discussing the case as the whole class or role-play. For example, a student or a simulated patient can role-play Nina Batrakoulis, following the person's profile as a script while another student is briefed to perform tasks related to assessment, plan, delivering the behaviour change intervention or follow-up (learning outcomes related to BC5, BC8, BC10, BC11, BC12 e BC13). Creating a checklist may render feedback more informative.

Expanding the use of this case study

This case study was conceived primarily to achieve learning outcomes in behaviour change related to smoking cessation. Nonetheless, it may be used in different ways, depending on the needs and purposes of educators. This involves changing the person's profile, adding extra information or exploring different questions. Examples are:

- Exploring other target behaviour(s) (e.g., medication adherence; physical activity; diet; sleeping habits; and other).
- Develop short descriptions depicting other diagnosed disease(s) (e.g., fibromyalgia, hypertension or other) or events (e.g., worsening or ameliorating of symptoms; medical condition of family member; school occurrences with daughters and/or other).

The latter changes may render the case study useful for pursuing learning outcomes in other topics unrelated with behaviour change, facilitating a holistic case-based learning.

Reference list

Dupuis, R. E., & Persky, A. M. (2008). Use of case-based learning in a clinical pharmacokinetics course. *American Journal of Pharmaceutical Education*, 72(2), 29. https://doi.org/10.5688/aj720229

Guerreiro, M. P., Strawbridge, J., Cavaco, A. M., Félix, I. B., Marques, M. M., & Cadogan, C.



(2021). Development of a European competency framework for health and other professionals to support behaviour change in persons self-managing chronic disease. *BMC Medical Education*, 1–14. https://doi.org/https://doi.org/10.1186/s12909-021-02720-w

Thistlethwaite, J. E., Davies, D., Ekeocha, S., Kidd, J. M., MacDougall, C., Matthews, P., Purkis, J., & Clay, D. (2012). The effectiveness of case-based learning in health professional education. A BEME systematic review: BEME Guide No. 23. *Medical Teacher*, *34*(6), 142–159. https://doi.org/10.3109/0142159X.2012.680939

Bibliography

Boston University. Using Case Studies to Teach. <u>https://www.bu.edu/ctl/teaching-resources/using-case-studies-to-teach/</u>

Herreid, C. F. (2001). Don't What not to do in teaching cases. *Journal of College Science Teaching*, *30*(5), 292–294.

National Center for case study teaching in science. https://sciencecases.lib.buffalo.edu

Vanderbilt Center for Teaching. Case studies. <u>https://cft.vanderbilt.edu/guides-sub-pages/case-studies/</u>